



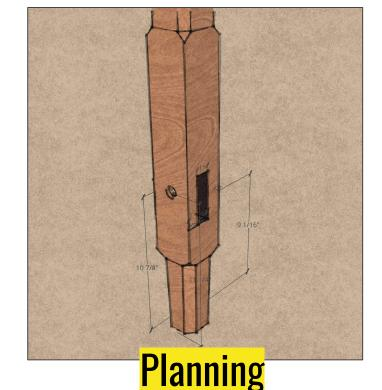


SHAKER PENCIL POST BED BUILD

Walker Fuchs
Foxfinewoodworking

75 HOURS. 50 BOARD FEET. 1 DOGGO.







First step was to plan! I used google sketchup (free) to make the plans.
This gave me accurate dimensions to use on the build.

Raw materials

Initial rough cuts of the 4 bed posts and 4 rails.





Bed Posts

Squared up the posts with a hand pane and removed bulk of mortise material with a forstner bit.













Long Taper Jig


I used a homemade taper jig... "a pine board with blocks nailed in to it" for cutting the long tapers on the table saw.







I used a router to make the posts octagonal











Head board

Mortise and tenon joints attached the head boards to supports.





Shop Doggo

Nuff said

